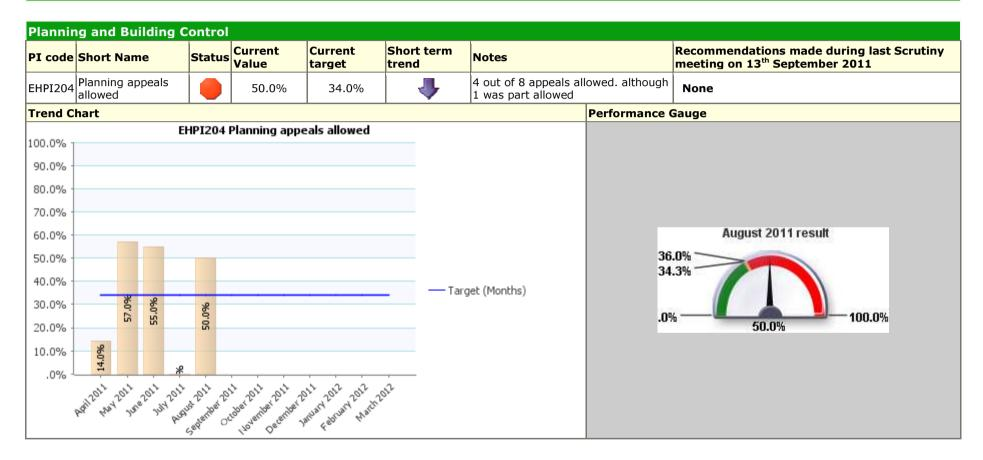
# **Environment Scrutiny Corporate Healthcheck July - August** 2011/12



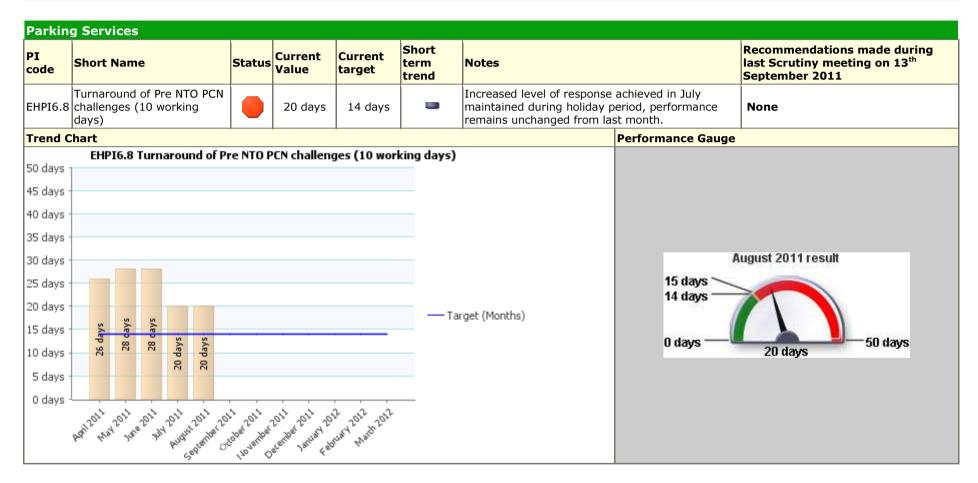
### Traffic Light Red

Description Caring about what's built (and) where



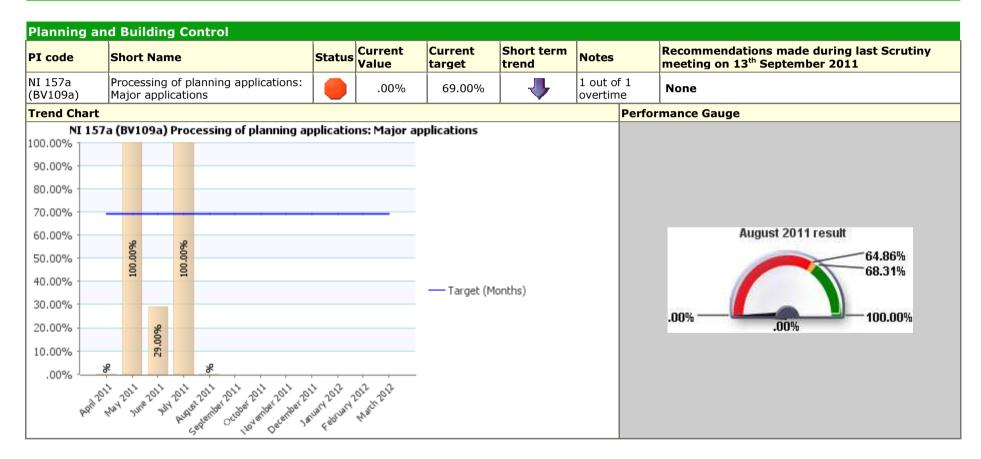
# Traffic Light Red

**Description** Fit for purpose, services fit for you

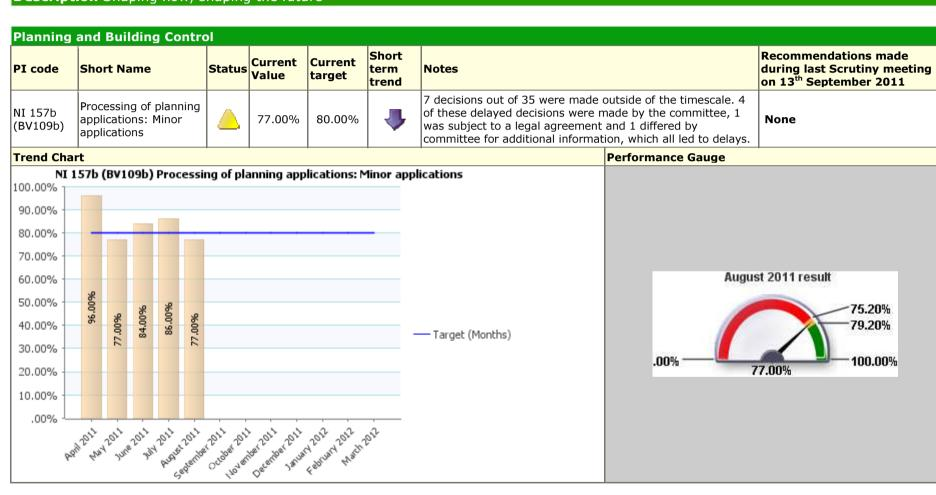


### Traffic Light Red

**Description** Shaping now, shaping the future



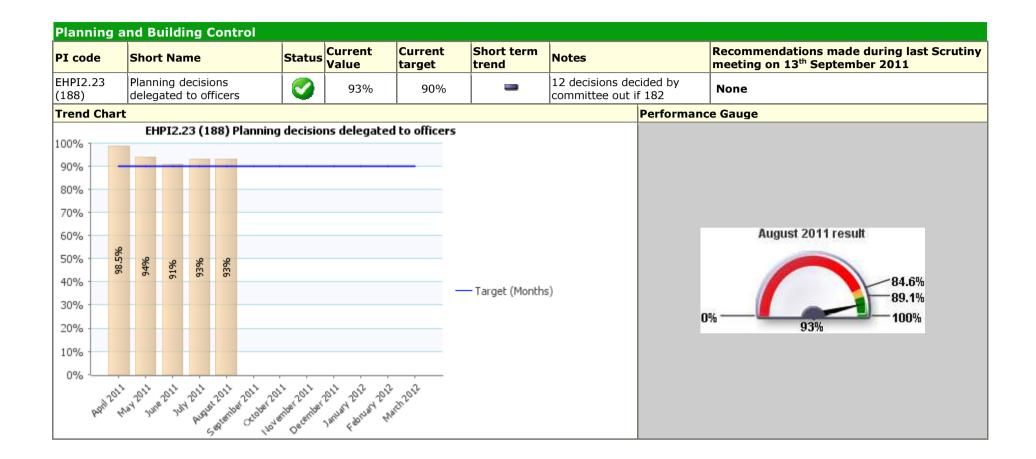
#### Traffic Light Amber Description Shaping now, shaping the future



Traffic Light Green
Description Caring about what's built (and) where

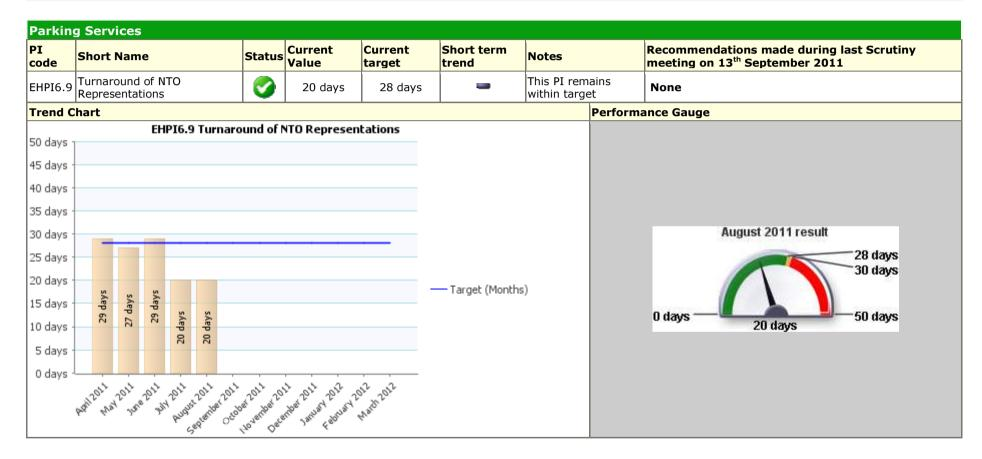
Plannir	ng and Building control							
PI code	Short Name	Status	Current Value	Current target	Short term trend	Notes		Recommendations made during last Scrutiny meeting on 13 <sup>th</sup> September 2011
EHPI2.1	Enforcement actions: planning b) formal actions		1	3	-	Performance exceeding tai		None
Trend C	hart						Performa	nce Gauge
0	EHPI2.1b Enforcement action			Tai	get (Months)			August 2011 result

PI code	Short Name	Status	Current Value	Current target	Short term trend	Notes	Recommendations made during last Scrutiny meeting on 13 <sup>th</sup> September 2011
EHPI2.1	Enforcement actions: planning c)	0	0	1	-	Performance is exceeding targe	et. None
Frend C	hart		<u>.</u>		-	Pe	erformance Gauge
6 5.5 5 4.5 4 3.5 2.5 2 1.5 1 0.5 0 0	EHPI2.1c Enforcement acti			T	arget (Months)		August 2011 result

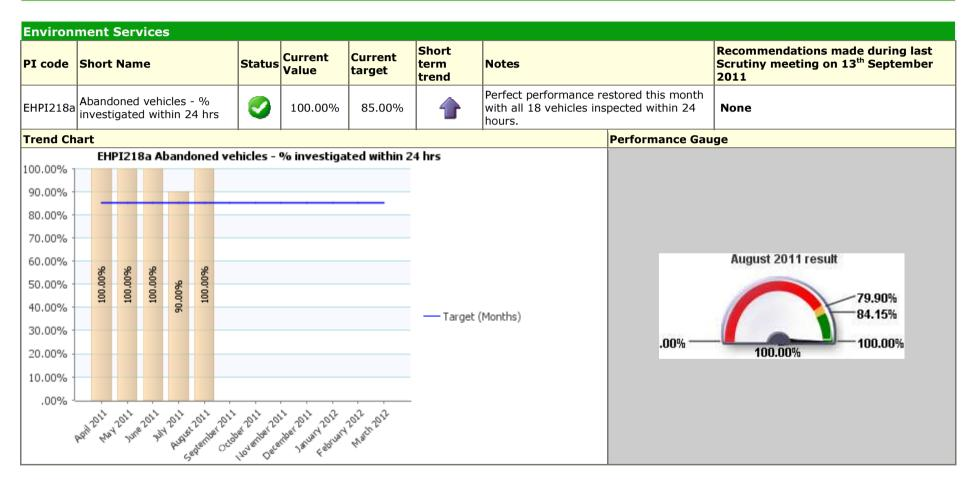


## Traffic Light Green

**Description** Fit for purpose, services fit for you



#### Traffic Light Green Description Pride in East Herts

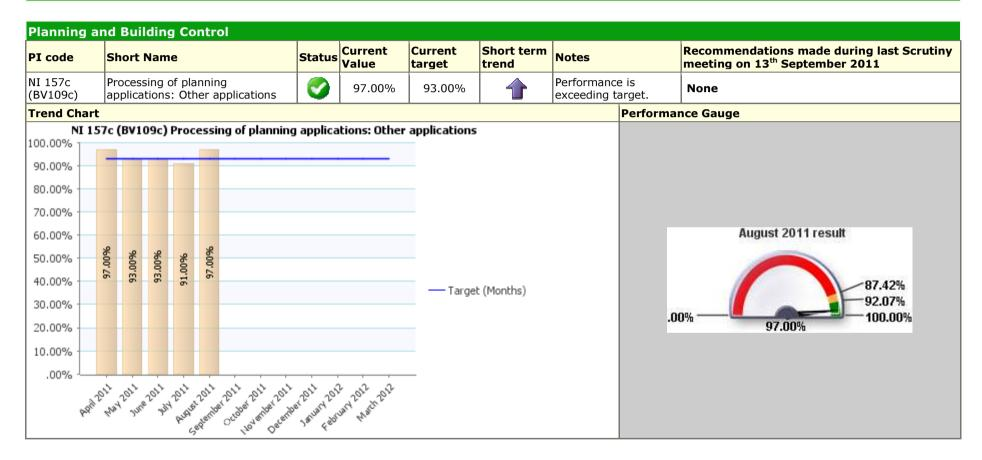


PI code	Sh	ort	Nan	ıe				Status	Current Value	Current target	Short term trend	Notes		Recommendations made during last Scrutiny meeting on 13 <sup>th</sup> September 2011
HPI218b	, Ab wit					No vehicles ne removed this		None						
rend Ch	nart	:											Performan	ce Gauge
.00.00% - 90.00% - 80.00% - 70.00% - 60.00% - 50.00% - 40.00% - 30.00% -		100.00%	100.00%	100.00%	ed Ve 900.001	200.001	es - % remov	red withi	n 24 hours a		<b>me</b> et (Months)		.004	August 2011 result 89.30% 94.05% 100.00%
.00%	Provin	O11 PNAY	2011	2011	2011 Rugu	2011 spenis	Cobe Deer	Der 2011 201 Der 2011 Febr	2 Nath Parts and					

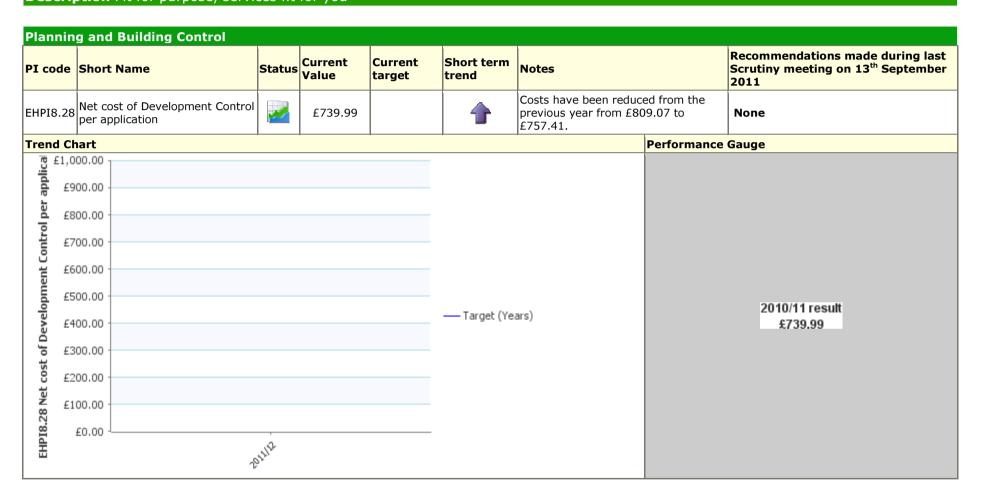
PI code	Short Name	Status	Current Value	Current target	Short term trend	Notes		Recommendations made during last Scrutiny meeting on 13 <sup>th</sup> September 2011
EHPI2.2 (45)	Waste: missed collections per 100,000 collections of household waste	0	43.6	50	-	Performance sta month, still bett		None
Trend Ch	art						Performanc	e Gauge
300 275 250 225 200 175 150 125 100 75 50 25 0	2 (45) Waste: missed collections per 10				<b>vaste</b> t (Months)		53 50 0 -	

## Traffic Light Green

**Description** Shaping now, shaping the future



#### Traffic Light Data Only Description Fit for purpose, services fit for you



Plannin	g and Building Control							
		Status	Current Value	Current target	Short term trend	Notes	Rec Scr 201	commendations made during last utiny meeting on 13 <sup>th</sup> September L1
EHPI8.30	Net cost of Building Control per inspection	2	£12.59		-	A slight increase in costs from t previous year from £11.42 to £	the 12.59. No	ne
Trend C	hart					Perfor	mance Gau	ige
P18.30 Net cost of Building Control per ins 113 113 113 113 113 113 113 11		2011112			Target (\	'ears)		2010/11 result £12.59

## Traffic Light Data Only Description Pride in East Herts

PI code	Short Name	Status	Current Value	Current target	Short term trend	Notes	Recommendations made during last Scrutiny meeting on 13 <sup>th</sup> September 2011
EHPI8.47	Net cost of Street Cleaning per annual linnear kilometres cleansed	2	£0.06		₽	A slight increase in cost from previous year from $\pounds 0.05$ to $\pounds 0.06$ .	
Trend Ch		•				Perfor	mance Gauge
47 Net cost of Street Cleaning per annual linnear kilomet (1975) 47 Net cost of Street Cleaning per annual linnear kilomet (1975) 47 Net cost of Street Cleaning per annual linnear kilomet (1975) 47 Net cost of Street Cleaning per annual linnear kilomet (1975) 47 Net cost of Street Cleaning per annual linnear kilomet (1975) 47 Net cost of Street Cleaning per annual linnear kilomet (1975) 47 Net cost of Street Cleaning per annual linnear kilomet (1975) 47 Net cost of Street Cleaning per annual linnear kilomet (1975) 47 Net cost of Street Cleaning per annual linnear kilomet (1975) 47 Net cost of Street Cleaning per annual linnear kilomet (1975) 47 Net cost of Street Cleaning per annual linnear kilomet (1975) 47 Net cost of Street Cleaning per annual linnear kilomet (1975) 47 Net cost of Street Cleaning per annual linnear kilomet (1975) 47 Net cost of Street Cleaning per annual linnear kilomet (1975) 47 Net cost of Street Cleaning per annual linnear kilomet (1975) 47 Net cost of Street Cleaning per annual linnear kilomet (1975) 47 Net cost of Street Cleaning per annual linnear kilomet (1975) 47 Net cost of Street Cleaning per annual linnear kilomet (1975) 47 Net cost of Street (1975) 47 Net				T	arget (Years)		2010/11 result £0.06

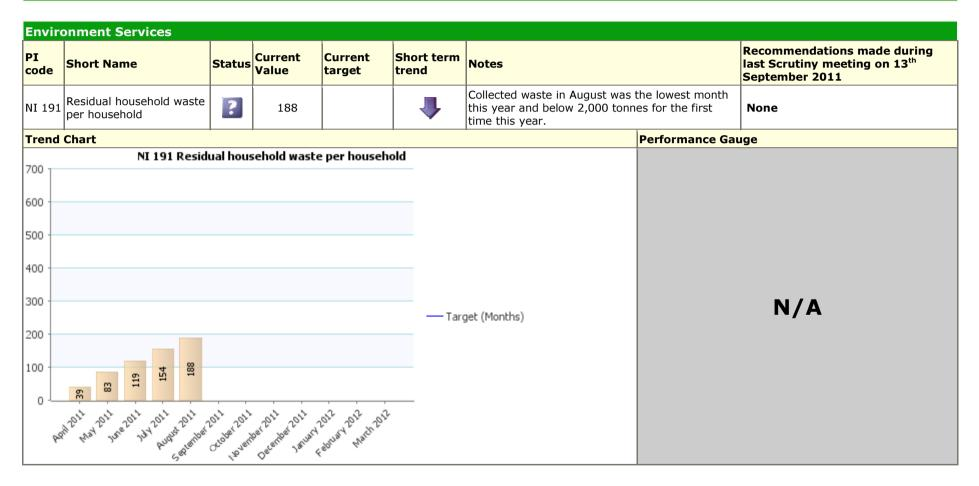
Enviror	iment Services						
PI code	Short Name	Status	Current Value	Current target	Short term trend	Notes	Recommendations made during last Scrutiny meeting on 13 <sup>th</sup> September 2011
EHPI8.48	Net cost of Domestic Refuse Collection per the number of properties	<u>~</u>	£51.29		1	Costs have been reduced from the previous year from £51.99 t £51.29.	None
Trend C						Performa	ce Gauge
st of Domestic Refuse Collection	D.00 D.00 D.00 D.00 D.00 D.00 D.00 D.00			Ta	arget (Years)		2010/11 result £51.29

Enviror	iment Services						
PI code	Short Name	Status	Current Value	Current target	Short term trend	Notes	Recommendations made during last Scrutiny meeting on 13 <sup>th</sup> September 2011
EHPI8.49	Net cost of Recycling per the number of collections per annum	<b>~</b>	£0.25			Costs have been reduced from the previous year from $\pounds 0.38$ to $\pounds 0.25$ .	None
Trend C	hart					Performanc	e Gauge
<b>18.49 Net cost of Recycling per the number of collections</b> $\mp 4000$ $\mp 7000$ $\mp 7000$ $\pm 70000$ $\pm 70000$ $\pm 70000$ $\pm 70000$ $\pm 70000$ $\pm 70000$ $\pm 700000$ $\pm 7000000$ $\pm 7000000000000000000000000000000000000$				Ta	rget (Years)		2010/11 result £0.25

**Traffic Light** Unknown **Description** Caring about what's built (and) where

Financ	ial support services						
PI code	Short Name	Status	Current Value	Short term trend	Notes		Recommendations made during last Scrutiny meeting on 13 <sup>th</sup> September 2011
EHPI86	Cost of household waste collection	?	£61.21	1	Costs have been reduced previous year from £69.5	from the 55 to £61.21.	None
Trend	Chart					Performance (	Gauge
EHDI86 Cost of household waste collection 100 100 100 100 100 100 100 10	.00 .00 .00 .00 .00 .00 .00 .00	Point		Targe	t (Years)		N/A

### Traffic Light Unknown Description Pride in East Herts



Envir	onment Services							
coae	Short Name	Status	Current Value	Current target	Short term trend	Notes		Recommendations made during last Scrutiny meeting on 13 <sup>th</sup> September 2011
NI 192	Percentage of household waste sent for reuse, recycling and composting	?	52.13%			Performance level above expectancy		None
Trend							Performanc	e Gauge
100.00° 90.00° 80.00° 70.00° 60.00° 50.00° 40.00° 20.00° 10.00°				- Target				N/A

	PI Status		Long Term Trends		Short Term Trends
	Alert		Improving	1	Improving
<u> </u>	Warning	-	No Change	-	No Change
<ul> <li>Ø</li> </ul>	ОК	-	Getting Worse	-	Getting Worse
?	Unknown				
2	Data Only				